2. Place Management NSW STALL HOLDER APPLICATION FORM



1. GENERAL INFORMATION

| EVENT NAME | |
|---------------|--|
| DATES | |
| CONTACT | |
| PHONE NUMBER | |
| EMAIL ADDRESS | |

2. STALL INFORMATION

| STALL NAME | |
|---|--|
| This will be used on stall signage | |
| | |
| STALL TYPE: FOOD OR GENERAL? | |
| | |
| TEMPORARY FOOD STALL PERMIT | |
| NUMBER | |
| REQUESTED STALL SIZE? | |
| | |
| DO YOU REQUIRE A FOOD PREPARATION | |
| AREA? | |
| | |
| DO YOU REQUIRE ACCESS TO WATER? | |
| | |
| NUMBER OF VEHICLES REQUIRING | |
| ACCESS? | |
| Only approved vehicles may enter the site | |
| at approved times. Please list your request | |
| for vehicle access | |
| | |

3. POWER

Please complete the below table for all items in your stall. Please refer to "PROVIDING POWER SPECIFICATIONS FOR A COMMUNITY FESTIVAL STALL" listed page 3. Onwards for assistance

| STALL EQUIPMENT | QUANTITY | ELEC OR GAS | PLUG TYPE | WATTS (W) FOR ITEMS WITH A 10AMP PLUG |
|-----------------|----------|-------------|-----------|---------------------------------------|
| | | | | |
| | | | | |
| | | | | |
| | | | | |
| | | | | |
| | | | | |
| | | | | |
| | | | | |

2. Place Management NSW STALL HOLDER APPLICATION FORM



4. LIST OF ITEMS TO BE SOLD

Please complete the below table for all items to be sold

| ITEM | | | PRICE |
|------------------------|--|------|-------|
| | | | |
| | | | |
| | | | |
| | | | |
| | | | |
| i. LIST OF ITEMS TO BE | DISPLAYED AND DISTRIBUT | 'ED | |
| | permitted to distribute stice dvertising materials and signerty NSW for approval | | |
| ITEM | | | |
| | | | |
| | | | |
| | | | |
| | | | |
| | | | |
| | | | |
| | | | |
| | | | |
| | understood the Conditions & O ocument, I agree to abide by t | | _ |
| | | | |
| Signature | | Date | |
| Name of Stallholder | | | |

PROVIDING POWER SPECIFICATIONS FOR A COMMUNITY FESTIVAL STALL

It is <u>extremely important</u> that all stall holders provide an accurate list or specification of power requirements for items they will be using within their stall. Providing accurate information will assist stall holders to receive the power they have requested and avoid electrical problems over the course of the event. It will also avoid the festival having to pay for additional generators and electrical services that may not be required.

The following pages are designed to assist in providing an accurate power specification that covers the majority of standard items used on community festivals. If a stall holder has an item not shown in these pages they should seek further information from festival organisers.

This information is relevant to electrical items that are designed and manufactured to run off standard Australian power and have not been modified after manufacture. All electrical equipment must be fit for purpose and tested and tagged.

Below is the spreadsheet from the stall holder application form.

| QUANTITY | ELEC OR GAS | PLUG TYPE | WATTS (W) FOR ITEMS WITH A 10AMP PLUG |
|----------|-------------|----------------------|--|
| | | | |
| | | | |
| | | | |
| | | | |
| | | | |
| | | | |
| | QUANTITY | QUANTITY ELEC OR GAS | QUANTITY ELEC OR GAS PLUG TYPE |

Stall equipment: -this is a simple description of each item eg – coffee machine

Quantity: -how many of each item do you have?

Elec or gas: -is the item powered by electricity or is it gas, such as a gas barbeque

Plug type: -if the item uses electrical power what type of plug does it have?

Watts(W) for items: -if an item has a 10AMP plug how many watts does it use?

THE FOLLOWING TWO PAGES SHOW HOW TO IDENTIFY WHAT TYPE OF PLUG AN ITEM HAS, HOW TO WORK OUT THE WATTS FOR AN ITEM WITH A 10AMP PLUG AND HOW TO FILL IN THE STALL HOLDER FORM

ELECTRICAL ITEMS WITH 10AMP PLUG

10 amp items and plugs are the most common type and are the same as those found in homes and offices.

They can either be a double insulated device with two pins (Figure A) or a single insulated device with an earth pin (Figure B)

Figure A

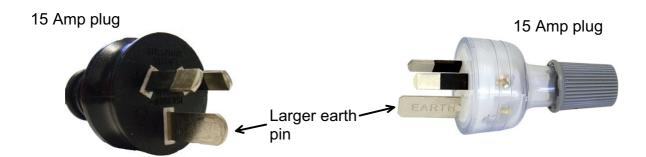


Figure B



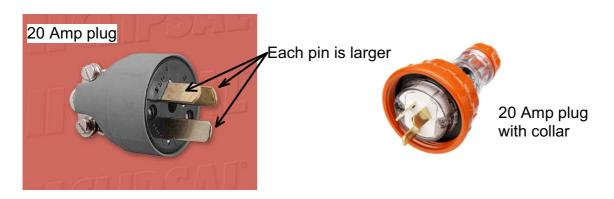
ELECTRICAL ITEMS WITH 15AMP PLUG

15 amp plugs have a larger earth pin as shown below. The top two active and neutral pins are the same size as a 10 amp plug



ELECTRICAL ITEMS WITH 20 AMP PLUG

20 amp plugs have a larger earth active and neutral pin as shown below



HOW TO WORK OUT THE WATTS (W) OF AN ITEM WITH A 10AMP PLUG

For items that have either type of 10 Amp plug you should also provide the watts (W) if possible.

This information is often provided on the back, side or underside of the item. For example below is a Panasonic Blu - Ray player(**Figure A**). On the back of the player is an information panel (**Figure B**)

Figure A





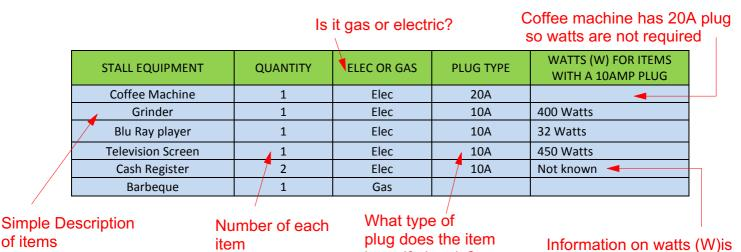
The watts are shown on the panel as W - so in this case the item uses 32W.

If the item does not have an information panel or does not clearly show watts, you should simply write "Not known".

YOU DO NOT NEED TO PROVIDE WATTS FOR ITEMS WITH A 15AMP OR 20AMP PLUG

EXAMPLE POWER SPECIFICATION FOR FOOD STALL

Using the example of a food stall that will have a coffe machine, a grinder, a blu ray player, a television screen, two cash registers and a gas barbeque how would the form look when completed?



have if electric?

not shown on the the Cash Register so is "Not known"